

## ABOUT SHOWER KITS

The shower can be a dangerous place, due to water or soap on the surface you walk on, or stumbling over the raised edge of a shower tray or recessed shower area. Excellent Systems A/S have developed a solution using slip resistant self draining tiles which are placed within the shower area, so the floor becomes less slippery, and can be leveled to the required height, eliminating any stumbling or trip hazard.

The tiles and ramps are made of PELD which is approved for foodstuff. This material is highly suited for showers, because the surface is non-porous so no bacteria can enter the material, leaving the surface is very easy to disinfect.

As our flooring system can easily take the weight of a car, it is safe to use with heavy wheelchairs and shower commodes. You might also need our Ramp KIT to assist with the entrance in to a shower area.

Our company has made flooring in showers, access for wheelchairs and shower commodes for more than 20 years. Our installation experience has enabled us to make a series of 3 Shower KITs, which alone or in combination, make it possible to cover your shower area, no matter if you need 1, 2, 3 or 4 layers to reach the top of the tray.

Within each package there is an installation guide.

Visit www.excellent-kit.com for installation videos and guidance.





En bruseniche som denne fyldes med fliser, og en lille rampe monteres hvis nødvenligt.



# GOOD ADVICE FOR INSTALLATION

### Shower KIT parts

**Flise** W: 25x25 cm H: 18 mm **Rampe** W: 13,7x25 cm H: 18 mm **Hjørnerampe** W: 13,7x13,7 cm H: 18 mm



**Shower hook og cleaning support** Monteres på væggen i brusenichen og bruges ved rengøring.





Work environment

Here you can see how the tiles even out the edge of the shower tray.

This makes the work for a care assistant much easier and thereby protects the back etc. A cheap and easy solution that creates a significantly better working environment.

	87.04		
181	 1 10 10 10	ALLAN .	
			and the second second
		1	Contraction of the local division of the loc

Advice for installation					
Maximum height difference from tray edge or tiles to shower area: 2 mm					
16 mm Tile 18 mm 20 mm Tile 18 mm					
Always fill up the whole shower area, to avoid undue movement:					
To avoid accidents, we kindly recommend you do not use a Shower KIT, if the edges of the tray are rounded excessively as illustrated:					
• <u>miniminininini</u>					

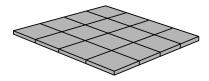
### **SHOWER KIT 1**

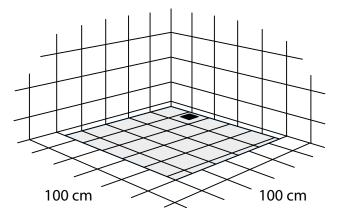
		Floor

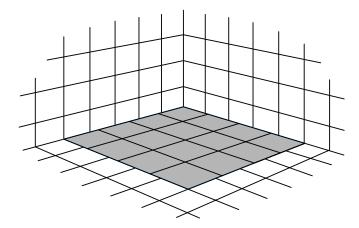
Use Shower KIT 1 if the recess area fits the height of one tile.

You will find information about solutions with multiple layers on page 7.

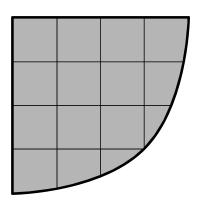




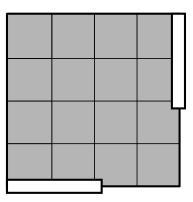




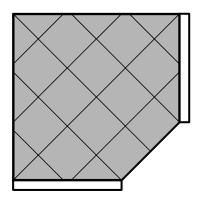
#### Other solutions:



Rounded shower.



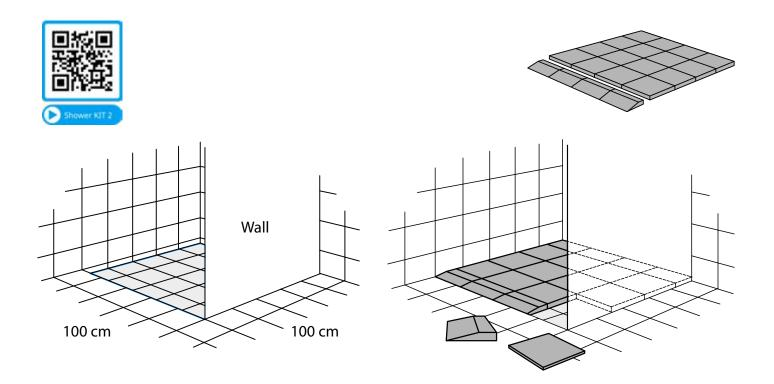
Shower with walls.



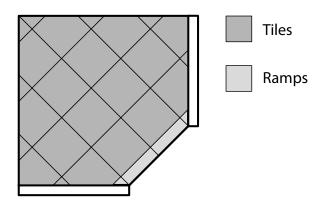
Shower area with walls and a sloping edge.

		Floor

Use Shower KIT 2, if the shower recess area is more than 2 mm lower than the tiles or tray edge.



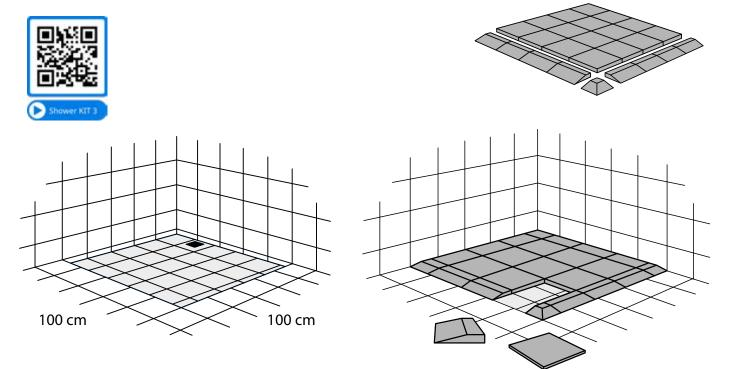
Other solutions:



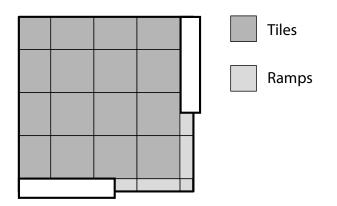
Shower area with walls and a sloping edge.

		Floor

Use Shower KIT 3, if the shower recess area is more than 2 mm lower than the tiles, and has an open corner.

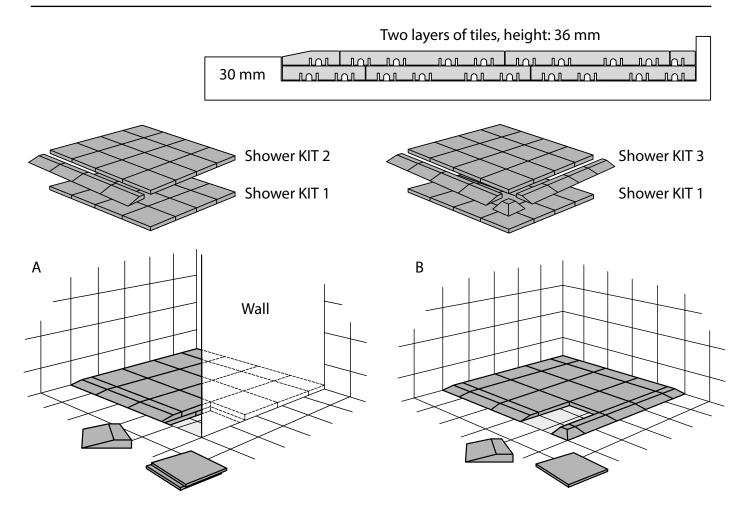


Other solutions:

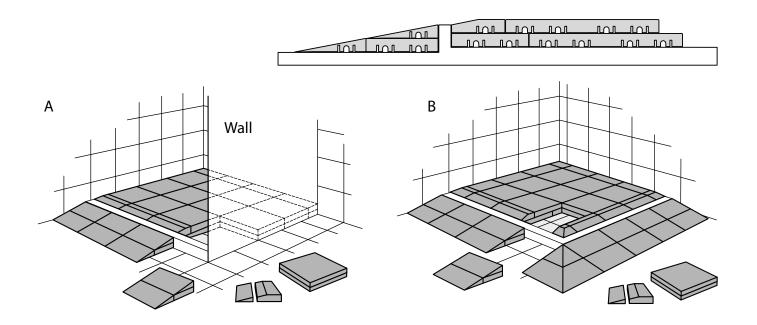


Shower area with walls and a corner entry.


# MULTIPLE LAYERS



## RAMP KIT ON THE OUTSIDE OF A SHOWER TRAY



Use one Ramp KIT 1 on the outside of the shower tray. See Ramp KIT 1 instruction. Use two Ramp KIT 1 + one corner on the outside of the shower tray. See Ramp KIT 1 + corner instruction.

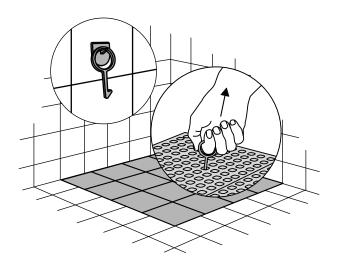




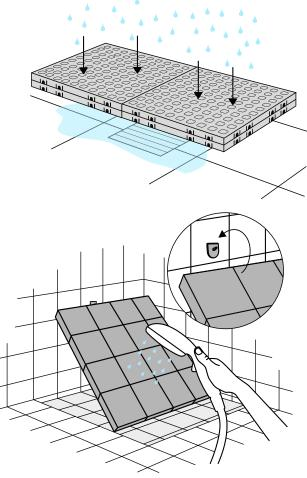
### **Cleaning of Shower KIT**

The surface of the tiles and ramps have no pores. And thus cannot absorb bacteria. Water and soap can easily exit, through the holes in the tiles.

We recommend cleaning the tiles every four weeks in ordinary use. The tiles tolerate all types of conventional cleaning agents. They also tolerate autoclaving (+130° C) to be sterilized.



"Shower hook" makes it easy to lift the tiles in the shower.



"Cleaning support" mounted on the wall, support the tiles while cleaning.



Excellent Systems A/S Møllevej 2, DK-8544 Mørke sales@ex-as.com +45 86377133 excellent-kit.com Danish Design Pat. Pend. and produced in Denmark by Excellent Systems A/S

Brochure 2024

CE